

CAUTIONARY STATEMENT

This presentation has been prepared by DGR Global Limited ("DGR Global" or "The Company"). By accessing this presentation you acknowledge that you have read and understood the following statement.

Forward-looking Statements

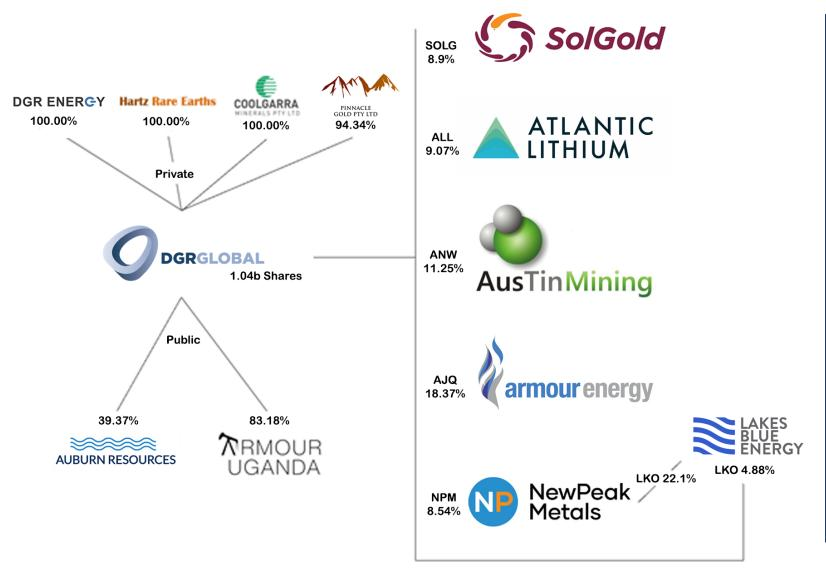
This document, including but not limited to all forward looking figures, contain certain forward-looking statements with respect to the financial condition, results of operations and business of DGR Global. The words "intend", "aim", "project", "anticipate", "estimate", "plan", "believes", "expects", "may", "should", "will", "target", "set to" or similar expressions, commonly identify such forward-looking statements. Forward-looking statements involve known and unknown risks, uncertainties, assumptions and other factors set forth in this presentation. In light of the risks, uncertainties and assumptions, actual results could be materially different from projected future results expressed or implied by these forward-looking statements which speak only as to the date of this presentation. Except as required by applicable regulations or by law, DGR Global does not undertake any obligation to publicly update or revise any forward-looking statements, whether as a result of new information or future events. Statements relating to resource estimates are expressions of judgement, based on knowledge and experience, including historical information obtained from various sources and may require revisions based on actual production experience. Such estimates are necessarily imprecise and depend to some extent on statistical inferences and other assumptions, which may prove to be inaccurate. The Company cannot guarantee that its forward-looking statements will not differ materially from actual results. In this presentation, all figures are Australian Dollars unless stated otherwise.

Disclaimer

Neither this presentation, nor any part thereof, may be distributed, published or reproduced in any form, except as permitted by DGR Global. This presentation contains a number of non-IFRS financial measures. DGR Global management considers these to be key financial and / or commercial performance indicators of the business and they may not defined and/or reconciled in DGR Global's audited financial statements or Annual Report. Reference to external figures or statistics or predictions of growth, commodity demand and pricing, etc are not based on DGR Global's own opinions, estimates or forecasts, and are compiled and published without comment from, or endorsement or verification by, DGR Global. Third party information is referenced to its source. By referencing any third party information, DGR Global does not imply that it endorses, confirms or expresses a view on that information. DGR Global excludes all warranties (including implied warranties) and all liability that can be excluded by law for any loss, claim, damage, costs or expense of any nature arising out of this Presentation whatsoever, nor by reason of reliance upon it.

This presentation should read in conjunction with the audited financial statements of DGR Global, and where applicable, its other publicly available information such as market releases and presentations. This Presentation references other corporations and provides certain information in relation to the reciprocations. All such information was obtained from the public record. DGR Global provides no assurances as to the accuracy or completeness of such information and readers are cautioned not to place undue reliance on such information.

DGR GLOBAL CORPORATE TREE



Through these companies **DGR Global** offers an entry point to:

- Gold
- Copper
- Lithium
- Tin
- Coking Coal
- Oil & Gas
- Zinc

As at 30 June 2022

A CONTINUAL PIPELINE FROM IDEAS TO CASH















MATURITY

Reward

Back + endorse

Dream

5. Development and production

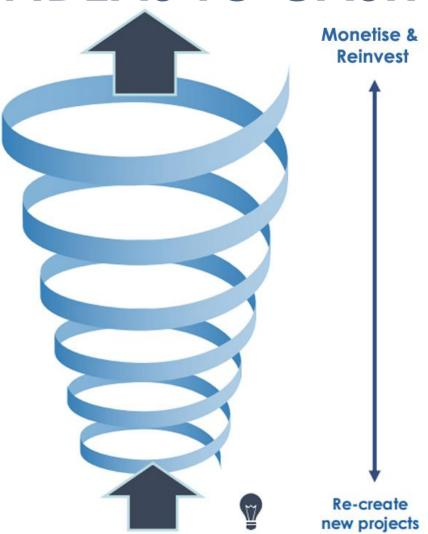
4. Resource definition, secondary raisings

3. Exploration programs

2. Seed raising, proof of concept, IPO

1. Choose commodity, region and country

INFANCY



DIVERSE RANGE OF PROJECTS



Portfolio offers one entry point for exposure to:

A diverse range of **commodities**

A diverse range of **operational** jurisdictions

Multiple **financial markets** and **international exchanges**

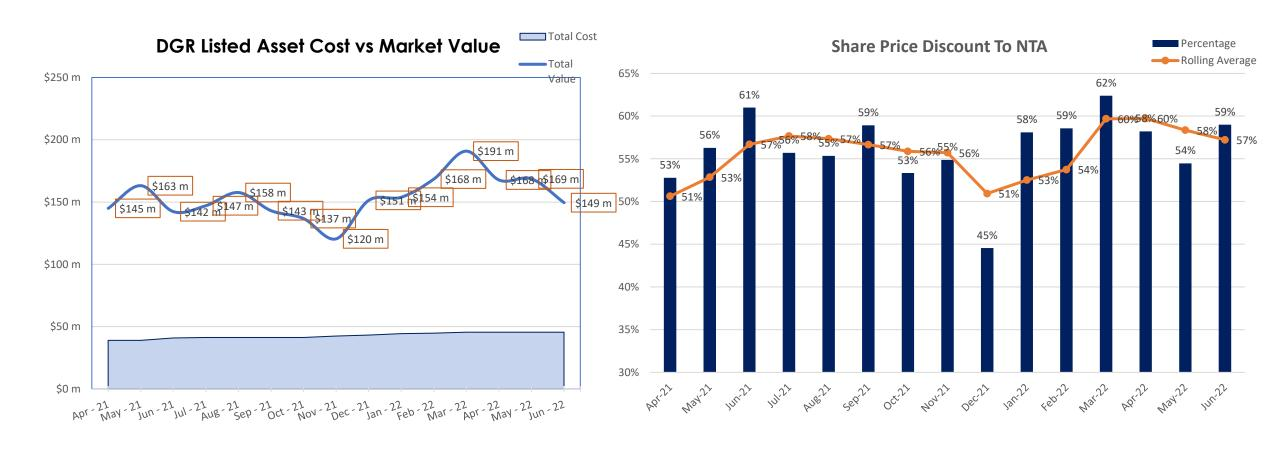
Traditional resources (Gold, Copper, Gas) and technology-driven resources (Lithium, Cobalt, Tin)

Long-tern growth underpinned by forecast commodity growth

Underlying project interests ranging from **infancy to maturity**

Ongoing project and resource company **generation**

DGR GLOBAL TRADES AT A HIGH DISCOUNT TO NET ASSETS



WHY?

Anticipated Share Issues

Erosive Management Costs

Tax Implications on Asset Disposals

Irregular New Project
Generation and
Challenges

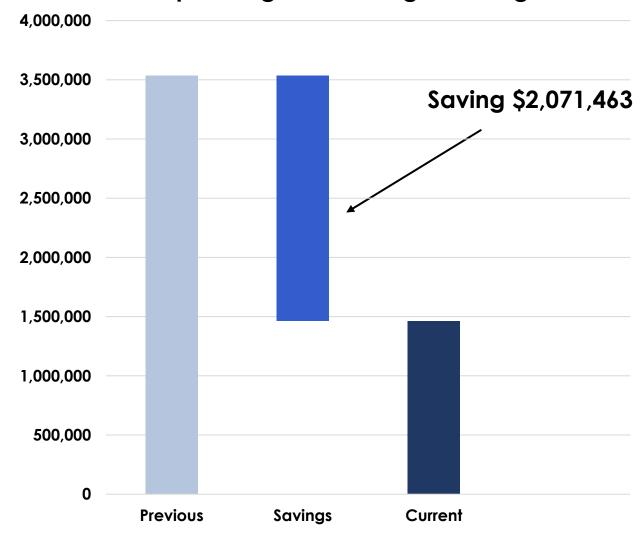
An unfamiliar business model

SOLUTIONS

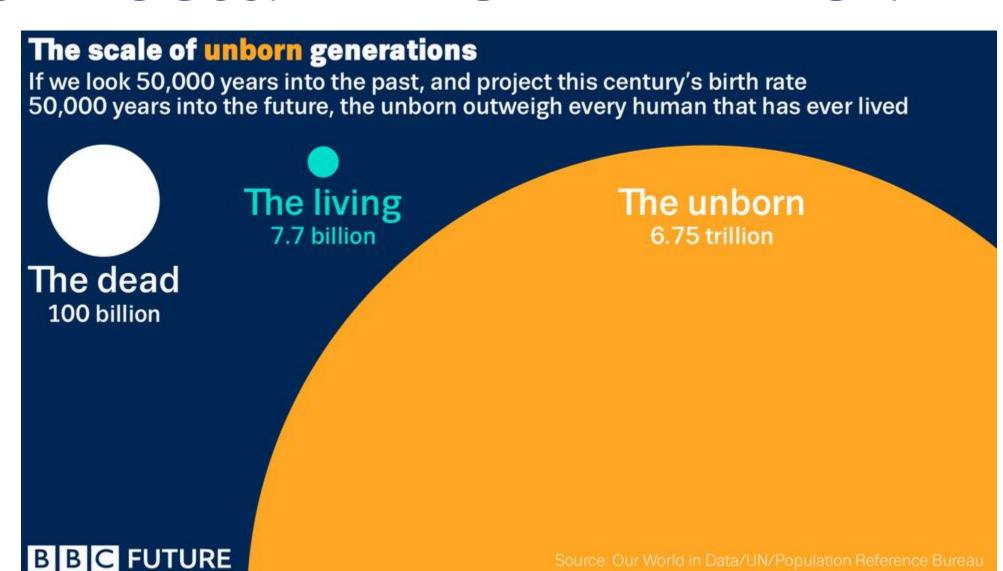
- Fund off the balance sheet rather than issue shares. 100% of value vs. 30-40% of value. Cheap debt and margin instruments available avoided.
- Asset sales at maturity gives 70% to bottom line after tax vs. 30% in a new issue.
- 3 Generative flows are being progressed
 - Expect SolGold corporate actions
 - Atlantic Lithium , Ricca Spin out
 - First Tin
 - Huge upside:
 - Uganda oil \$800 million
 - Aus Tin Mining Ashford coking coal project (\$300/tonne target price)
- 4 New promotional program
 - Social media
 - New broker engagement

5 Administrative and corporate cost savings

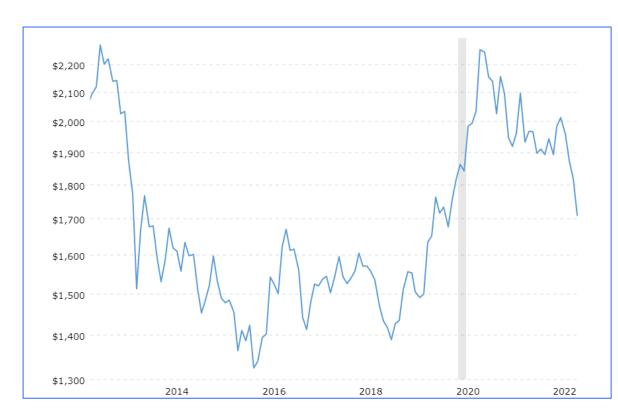
Total Spending and Savings on Wages



FUTURE FOCUS: WHAT CAN WE EXPECT?



BLOWN OUT MONEY SUPPLY DRIVES FISCAL STIMULUS, GOLD PRICES AND INDUSTRIAL AND INFRASTRUCTURE DEMAND FOR METALS



From 2008-2022 we have had 14 years of quantitative easing, a blowout in money supply & fiscal stimulus packages.

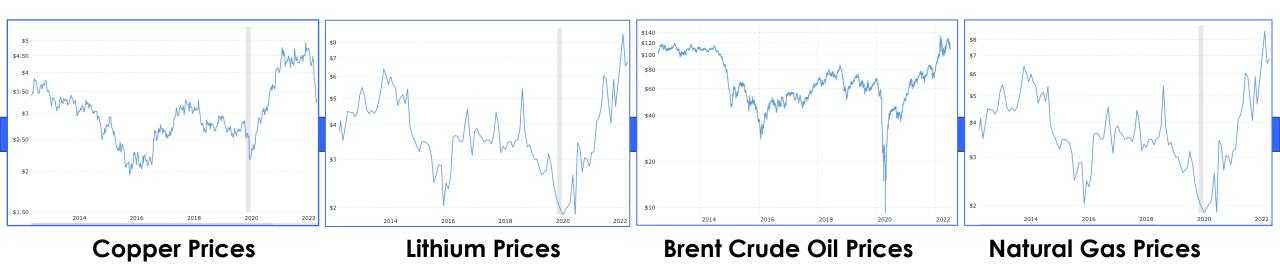
The blowout in the money supply has meant the gold price has increased from 2016 to what is in 2022.

As a result of an increase in world population and stimulus packages there is going to be massive increase in **demand for iron ore**, **gold**, **copper**, **lithium**, **oil and gas** and **coking coal**.

Gold Price

Source: Macrotrends

THE DATA TELLS THE STORY Strong price and demand forecasts



Source: Macrotrends





ARMOUR ENERGY ASX: AJQ 18.37% Owned by DGR Global



Eight Pillars to Re-rating *planned* (Financial)

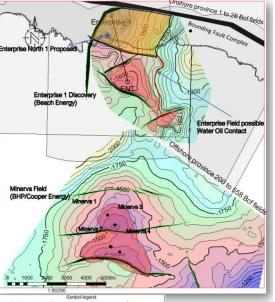
- 1. Reduce debt impost.
 - Re-finance \$25M secured amortising bonds
 - Remove amortization burden \$10M pa
- 2. Short team capital raisings.
 - \$12.5M (DGR \$4.5M)
- 3. Reduce operating costs.
 - Infrastructure facility rationalisation targets \$6M pa
- 4. Sell gas at higher prices.
 - New and existing gas contract amendments under negotiation
 - Targeting revenue improvement from \$9.4M \$60.4M gas + condensate and lpg, and \$29.2M oil (100% basis subject to discovery flow rates gas and oil prices)

ARMOUR ENERGY ASX: AJQ 18.37% Owned by DGR Global









Eight pillars to Re-rating (Exploration)

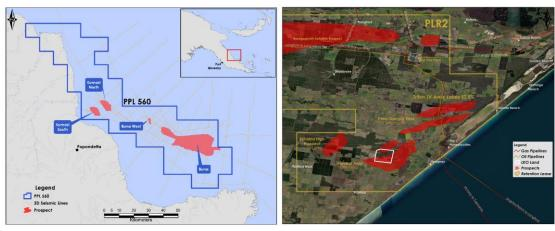


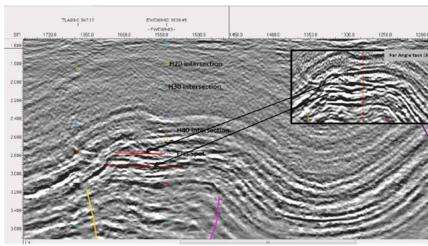
- Find and produce more gas.
 - In well bore remediation 10 wells / 1.5TJ/day/ \$1.8M/6 months
 - 400km² 3D seismic
 - New prospects targeting 30PJ gas and 4MMboip targeting 6TJs per day increase and 800Bbls/day oil
 - Considering funding proposals approx. \$15M
- 6. Enterprise North 1 Targeting 400PJs and 60 million cubic feet a day target (AJQ 51% and LKO 49%)
- 7. McArthur Oil & Gas funding.
 - Tax structure delays spin out
 - JV, sale or spin outs under consideration
- Executive team enhancements.
 - Christian Lange appointed CEO strong experience
 - Geoff Walker Company Secretary and CFO



LAKES BLUE ENERGY ASX: LKO

4.88% Owned by DGR Global





Petroleum Prospecting Licence 560, Papua New Guinea

- Technical Cooperation Agreement executed with French Major, Total Energies, in respect of PNG Petroleum Prospecting Licence 560.
- PPL 560 contains the 3-Tcf Buna Prospect, one of the largest undrilled hydrocarbon structures in PNG.
- Direct hydrocarbon indicators in seismic
- TotalEnergies will fully fund a staged exploration program in return for an option to acquire a 75% Participating interest in the licence.

Wombat-5, Victoria Australia

- Commercially viable onshore gas well in Gippsland Victoria
- Drilling of the Wombat-5 exploration well is planned to commence in late 2022. The project duration will be approximately 48 says.
- Wombat Recoverable Resources (net to company) 329 Bcf


Enterprise North 1

Target 400PJs gas GIP 60MMcfd flow (see following)



ENTERPRISE NORTH PEP169 ASX: AJQ LKO DGR NPM 51% AJQ 49% LKO

AJQ holds 5.01% interest in LKO, DGR hold 4.88% Interest in LKO, NPM holds 22.1% Interest in LKO



Enterprise North 1

- 1. Is set to discover the largest onshore Victorian gas field with a \$2.5 Million well, fast-tracked to be drillable within the next 6 months from near the Enterprise 1 (Beach Energy) well location.
- 2. Is targeting up to 400 Billion cubic feet of gas and 5 Million barrels of condensate in place.
- 3. Is set to potentially deliver flow rates greater than 60 Million cubic foot a day from a single well, from the proven & prolific Waarre Sandstone Reservoir.



ENTERPRISE NORTH PEP169 ASX: AJQ LKO DGR NPM 51% AJQ 49% LKO



- The Otway Basin Hosts Numerous Prolific Gas Fields
- Bounding fault complex separates field size distribution
 - On shore provence field size ranges from 1 to 28 Bcf
 - Offshore provence field size ranges from 200 to 558 Bcf
 - Enterprise North 1 is located in the Offshore provence south of the bounding fault complex

Highly productive reservoirs

- Waarre Sandstone (A, B & C)
- High porosity (19-25%) and permeability (1-10 Darcy)
- Capable of gas rates between 10 to 60 Million scfd*
- High condensate ratio at Enterprise 1 of 25 bbl /Million cubic ft Increases the prospect value by 20%

Gas storage facilities

- Iona Gas storage (26 PJ)
- North Paaratte Gas Storage (18.2 PJ)
- Wallaby Creek Gas Storage (19.8 PJ)

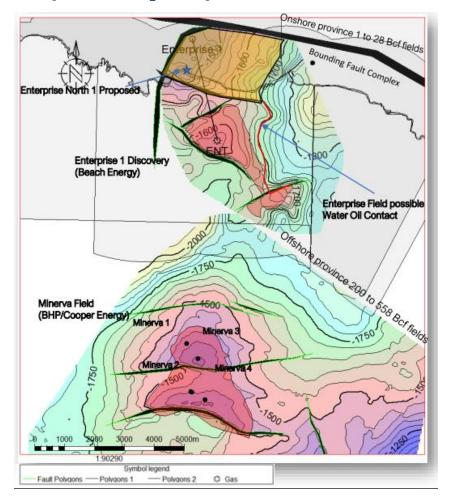
· Gas Processing Plants

- Otway Gas Plant (Beach Energy) (205 TJ/d Capacity)
- Athena Gas Plant (Cooper Energy) (150 TJ/d Capacity)



ENTERPRISE NORTH PEP169 ASX: AJQ LKO DGR NPM

51% AJQ 49% LKO



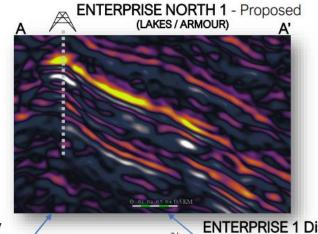
Enterprise North 1 Prospect (OGIP 47 to 419 Bcf estimated)

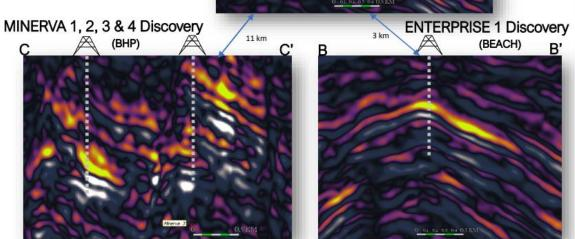
- On trend with the Enterprise 1 Discovery (3.2 km) and the Minerva Field (9.6 km).
- Enterprise approx. 300 BCF OGIP 181 Bcf Recoverable* (Beach Energy Discovery 2020)
 - Upper Waarre Sandstone (2052m TVDSS)
 - 115m Net Reservoir Thickness
 - 2P: 161 PJ / 352,000 T LPG / 4 MMbbl Condensate / 10% CO2
 - Tested at 61 MMscf/d
 - Expected first gas production in 1H 2023
 - Beach plans to investigate further exploration opportunities identified in the vicinity of the Enterprise 1 gas field, with plans to utilise the existing Enterprise 1 drill pad, which Beach states have been de-risked by the Enterprise success.
- Minerva 558 BCF OGIP 330 Bcf Recoverable*** (Copper Energy BHP Discovery 1993)
 - Waarre Sandstone (1790m TVD)
 - 110m Net Pay
 - 2P: 330 PJ / 331,000 T LPG / 0.7 MMbbl Condensate / 1.3% CO2
 - Minerva 1 DST 28.8 MMscfd (facility restricted)
 - Minerva 3 DST 50 MMscfd (facility restricted)

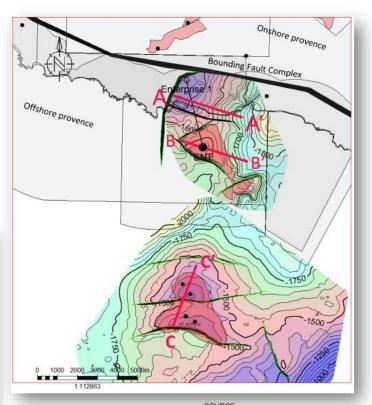


ENTERPRISE NORTH PEP169 ASX: AJQ LKO DGR NPM 51% AJQ 49% LKO

- Interpreted gas charged sands cause a bright amplitude anomaly on the seismic.
- The Waarre Sandstone in Enterprise North 1 is Enterprise North 1 is prognosed to be 115m, similar in thickness to Enterprise 1 (115m)*





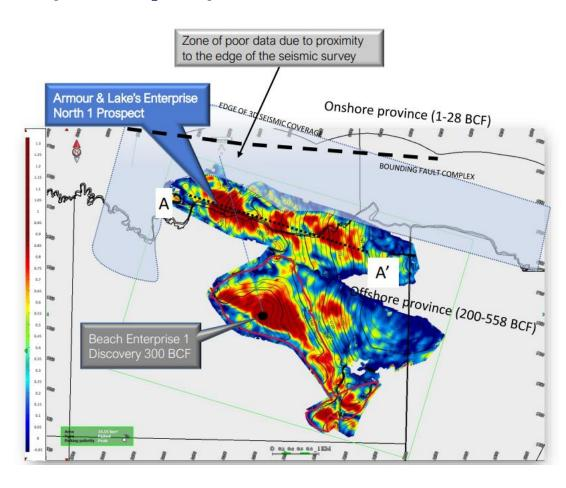


100% success rate to date in Beach operated acreage with seismic amplitude supported exploration in the near shore and offshore Victorian Otway Basin.**

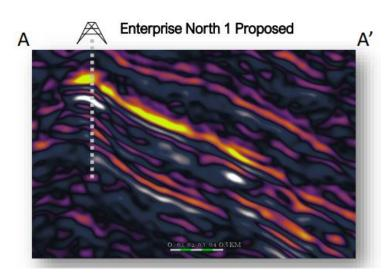
*BEACH ENERGY 10 November 2020 press release DNRME gas resources of the Otway Basin Victoria *Beach ASX presentation 25.9.2019:



ENTERPRISE NORTH PEP169 ASX: AJQ LKO DGR NPM 51% AJQ 49% LKO



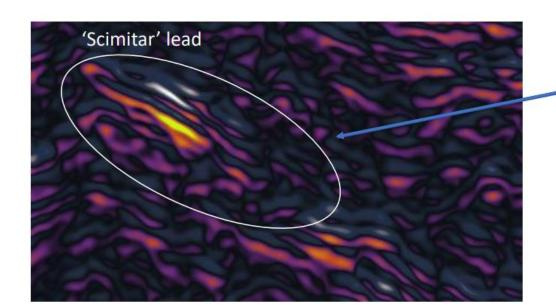
- Enterprise North 1 is 2.4km from Enterprise 1 in a proven Waarre Sandstone Reservoir with 115m of net gas reservoir thickness.
- New transition zone data allows the seismic to be calibrated to known fields (Minerva and Enterprise) reducing subsurface risk
- Success case would see Enterprise North-1 cased and suspended as a future producer
- 3D seismic Merge to better image the northern zone of the Enterprise North structure is under evaluation

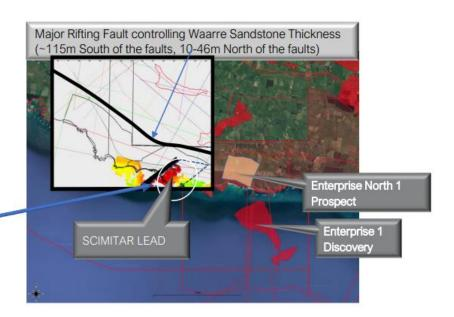




ENTERPRISE NORTH PEP169 ASX: AJQ LKO DGR NPM 51% AJQ 49% LKO SCIMITAR LEAD

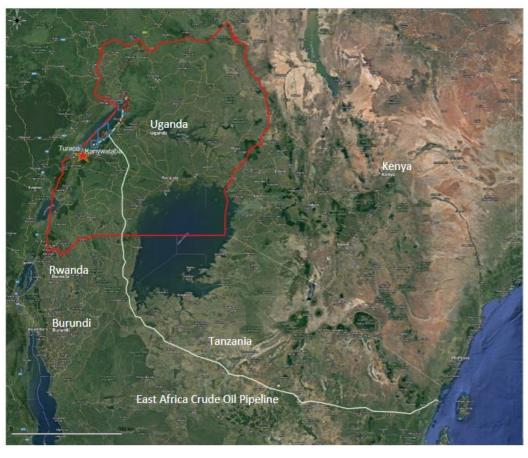
- Scimitar lead is mapped on the open file Enterprise
 2 3D and 2D seismic data.
- It is a large and robust closure supported by seismic amplitude anomalies, indicating closure, seal and charge.
- Evaluation of the lead in ongoing.







CONJUGATE ENERGY Unlisted Company 83.18% Owned by DGR Global



- Uganda's Albertine Grabin 85% wildcat exploration well success ratio
- 6BBLOIP resources
- Birthplace of Tullow oil created billion dollar deals
- Strong CNOCC and Total presence
- Open access pipeline infrastructure under construction

Kanywataba Block

- Kanywataba 1.2BBLOIP prospective 5 targets
- Additional 2D seismic lines interpretation by mid August2022
- 2 wells planned March 2023

Turaco Block

- Large 3D seismic coverage
- 3 Leads identified (one extension of Kanywataba)
- 2 Prospects identified for 2024 drilling campaign



AUS TIN MINING ASX: ANW 11.25% Owned by DGR Global

Complete acquisition of the MacKenzie coking coal resource Retain & develop N.T. the Mt Cobalt Ni & Co resource QLD W.A. Development of the Ashford S.A. coking coal resource will be N.S.W prioritized The Granville lease & tin mine will be divested The Taronga tin development was sold to First Tin (LSE: 1SN) in April '22. ANW holds 20% in 1SN

Ashford Coking Coal Project

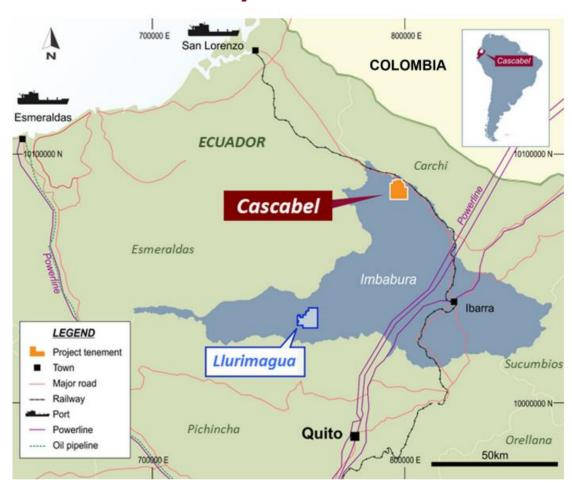
- Project (40% owned by ANW, with option to acquire remaining 60%) presents well-defined & quickest path to commercialisation
- Located within 100km of upgraded inland rail, creating efficient connection to Hunter Valley coal network. Changes the operability & economics of the project
- 14.8 Mt resource, targeting 1Mt/pa. production
- Approvals process underway, aiming to commence production within 3 ½ years
- Coking coal prices was U\$\$300/T

Kaldinga Nickel/Cobalt Project:

- Encouraging, close to surface prospects in 4 contiguous areas
- 790Kt inferred resource grading 0.87% Ni & 0.07% Co
- Near-term work will consolidate recent and planned exploration to identify a 1 to 2Mt Ni/Co mineralised resource from which a mine plan can be developed
- 61M shares in First Tin AIM: LSE trading at 13.5p



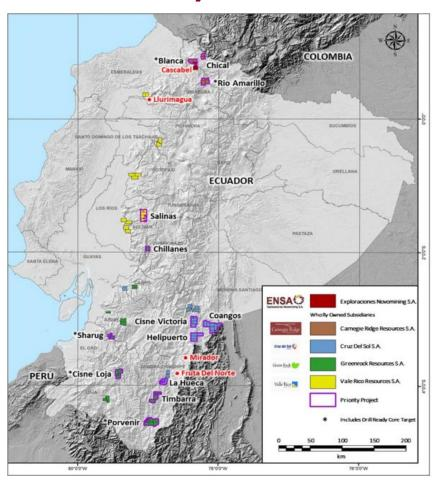
SOLGOLD LSE/TSX: SOLG 8.9% Owned by DGR Global



- DGR holds 200.3M shares on SolGold \$90.4M
- Flagship Cascabel Project 85% SolGold
- PFS showed NPV (After tax) US\$2.95 bn
- IRR (After tax) 19.3%
- Capex (pre-production) US\$2.7 bn
- Initial project life & Throughput 26 years @ 25 MtpaPFS Reserve due Oct 2022
 - Target NPV (after tax) US\$3.75 bn
 - PFS Revision Target Oct 2023



SOLGOLD LSE/TSX: SOLG 8.9% Owned by DGR Global



- SolGold Ecuador target elected unexplored Andean Copper Belt
- Largest land holder in Ecuador

Ecuador

- 3000km², 75 licences, 14 project targets
- Porvenir Cacharposa Target
- Heliperto beside Solaris Warintza discovery
- Major upside
 - Metal metallgy
 - Timing \$500M per year
 - Tandayama open cut
 - Hydro power



CONTACT US

CHIEF EXECUTIVE OFFICER

Nicholas Mather nmather@dgrglobal.com.au

COMPANY SECRETARY

Geoff Walker gwalker@dgrglobal.com.au

MARKETING / PR

Elizabeth Harrison eharrison@dgrglobal.com.au

SOCIAL MEDIA







